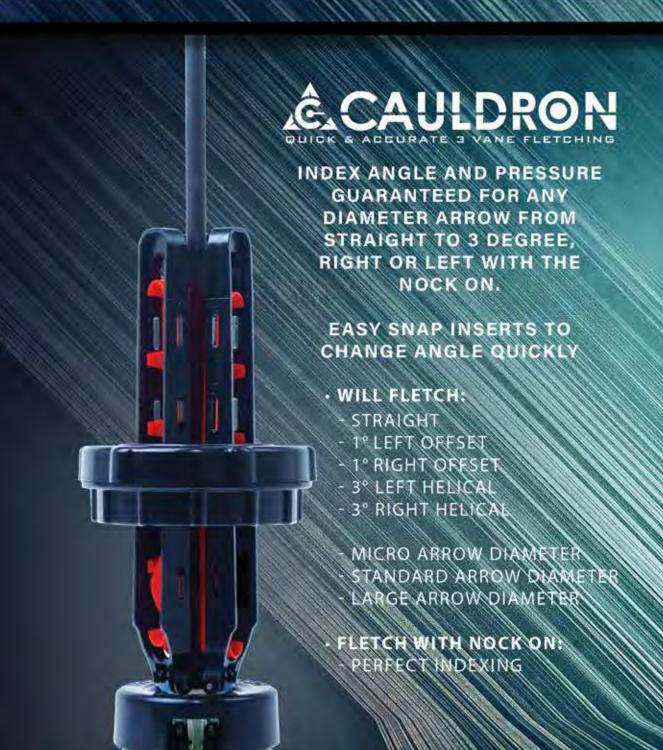






7361 N 7 MILE RD., LAKE CITY, MI 49651 - USA 231.229.4247 | www.bohning.com





What a difference a couple of years makes... a little understated for 2020 and 2021 for sure. We have shared these difficult times with all of you and we want to thank everyone for remaining loyal Bohning customers. We had a great celebration planned for our 75th Anniversary in 2021. Although we faced many restrictions, we shared it with as many of you as possible, and are looking forward to the next 75 years.

"Relentless" describes the pace of 2020 and 2021 pretty well, wouldn't you say? Here at Bohning the sales pace reflected the value of "making what you sell". Our innovative products were bought at a record pace by new and old customers. It is reassuring to see the strength of long-term relationships flourishing in these difficult times.

Bohning accomplished what many called exceptional performance while faced with a challenging supply chain. Our crews met every challenge of sales while upgrading our facilities with new extrusion, injection, sorting, packaging and automation equipment.

We enjoyed the opportunity to see many of you on the shooting circuit in 2021. Our continued commitment to the ASA, IBO, TAC, NASP, S3DA, World Archery, and a number of local and regional organizations is something Bohning is most proud of. We are always thankful for the many kind words we hear while out on the road, and the smiles and laughs that conversations create.

Although things are not quite back to normal, you can expect that everyone here at Bohning is working hard to make it seem normal. We enjoy our everyday lives, which we feel is key to our continued production of some of the very best archery accessories available.

CONTENTS

FLETCHIG JIGS	2
NOCKS	5
PREMIUM POINTS	8
WAXES	10
ADHESIVES	11
WRAPS	14
CUSTOM VANES AND WRAPS	17
VANES	18
QUIVERS	
BOW CASES	30
ACCESSORIES	32
STRING ACCESSORIES	36
TOOLS	
SERVING	100 to 10
CROSSBOW	
TRADITIONAL	42
APPAREL	46
DISPLAYS	48
REPLACEMENT PARTS	49

TO ORDER:

WWW.BOHNING.COM 231.229.4247 INFO@BOHNING.COM 7361 N 7 MILE RD LAKE CITY, MI 49651 - USA









CAULDRON®

- Fletches 3 vanes at once
- Easy to switch inserts for different fletching configurations. No tools needed.
 - Straight
 - 1° Left offset
 - 1° Right offset
 - 3° left helical
 - 3° right helical
 - Micro Arrow Diameter
 - Standard Arrow Diameter
 - Large Arrow Diameter
- Fletch with nock on:
- Perfect indexing

601025 — Cauldron* **601026** — Adjustable Compression Ring

3 VANE ADVANCED FLETCHING SYSTEM



CHANGE INSERTS WITH A SINGLE SNAP

INDEX ANGLE AND PRESSURE GUARANTEED FOR ANY DIAMETER ARROW FROM STRAIGHT TO 3 DEGREE, RIGHT OR LEFT WITH THE NOCK ON.

EASY SNAP INSERTS TO CHANGE ANGLE QUICKLY

INSERTS INCLUDED WITH THE CAULDRON:

COLOR OF INSERTS	TYPE OF FLETCHING	OFFSET/ HELICAL	MAX LENGTH OF FLETCHING	PART#
Gray	Plastic Vane	Straight	5" (127mm)	601059
Black	Plastic Vane	3° Right	3" (76mm)	601057
Red	Plastic Vane	1° Right	5" (127mm)	601058
Purple	Plastic Vane	3° Left	3" (76mm)	601061
Orange	Plastic Vane	1° Left	5" (127mm)	601060

MULTI-FLETCHER®

- Capable of fletching 1° to 3° right, 1° to 3° left, or straight
- Fully adjustable to accommodate all arrow diameters including crossbow bolts and micro arrows
- Easy clean up clamp inserts and clamp plates can be cleaned with acetone to remove glue
- Snap-lock, easy-change clamp inserts provide superior adhesion force and ensure consistent angles

601055 — Multi-Fletcher° **601056** - Clamp Plate





INSERTS INCLUDED WITH THE MULTI-FLETCHER:

COLOR OF INSERTS	TYPE OF FLETCHING	OFFSET/ HELICAL	MAX LENGTH OF FLETCHING	PART#
Gray	Plastic Vane	Straight	5" (127mm)	601059
Black	Plastic Vane	3° Right	3" (76mm)	601057
Red	Plastic Vane	1° Right	5" (127mm)	601058
Purple	Plastic Vane	3° Left	3" (76mm)	601061
Orange	Plastic Vane	1° Left	5" (127mm)	601060
Blue	Feather	2° Right	5" (127mm)	601062
Green*	Feather	2° Left	5" (127mm)	601063





FLETCHING JIGS



@ PRO TIP:

FAST, PRECISE AND VERSATILE:

Tower jigs fletch 3 vanes at once and apply more pressure than standard jigs. One base with interchangeable arm options for feathers, plastic vanes, mylar vanes, or Impulse vanes. Choose from straight, one degree (right or left) two degree (right or left), or three degree (right or left) helical arms. Engineering-grade polymer allows you to soak arms in acetone (up to 1 hour) to remove CA glue build-up without damaging jig.

COLOR OF ARMS	TYPE OF FLETCHING	OFFSET/ HELICAL	MAX LENGTH OF FLETCHING	REPLACEMENT PART#
Gray (solid)	Plastic Vane	Straight	4" (101mm)	1201
Black	Plastic Vane	3° Right	3" (76mm)	1202
Red	Plastic Vane	1° Right	4" (102mm)	1200
Purple	Plastic Vane	3° Left	3" (76mm)	601038
Orange	Plastic Vane	1° Left	4" (102mm)	601037
Yellow	Thin Plastic Vane (e.g. Impulse™)	1° Right	4" (102mm)	601007
Gray w/ Red Clip	Mylar Vane	Straight	3.75" (95mm)	601024
Blue	Feather	2° Right	5" (127mm)	601008R
Green	Feather	2° Left	5" (127mm)	601008L

See page 47 for other Tower Jig replacement parts

- Capable of fletching 1° to 3° right, 1° to 3° left, or straight
- Fletch all 3 vanes at once with precise 120° spacing
- Applies even pressure along the entire vane base
- Great for single or multiple vane repairs too!

601027 - COMPLETE TOWER 12962 - HELIX TOWER

- Great for clubs and families
 Arms: Straight, 3° Left
- All the Tower[®] Jig components
 Center Posts: F Nock, A nock, in one purchase

12963 - TRIPLE TOWER°

- Arms: Straight, 3° Right, 1° Right
- Center Posts: F Nock, A nock, HE, Standard, Crossbow, Pin Nock

- HE, Standard, Crossbow, Pin

TOWER° JIGS

- Arms: 2° Right, 2° Left
- · Center Posts: F Nock, Standard, Swedged

601001 - CROSSBOW TOWER®

- Arms: Straight, 1° Right
- Center Posts: Crossbow

601035 - MYLAR TOWER°

- Arms: Mylar Vane Straight
- · Center Posts: F Nock, Standard, Pin Nock

601006 - IMPULSE TOWER®

- Arms: Thin Plastic Vane 1° Right
- 601010 FEATHER TOWER* Center Posts: F Nock, Standard, Pin Nock

PRO CLASS JIG

- Capable of 3 or 4 fletch (4 at 90° apart)
- Fits all shaft sizes
- Adjustable offset on vanes or feathers up to 5.5" (140mm) long

1348 - Straight

1349 - Right Wing

1350 — Left Wing

PRO CLASS CLAMPS

1351 — Straight

1352 — Right Wing

1353 — Left Wing

601020 — 1" (25mm) Vane Fletching Clamp - Griffin Vane





O PRO TIP:

HELICALS AND OFFSETS ARE THE SAME THING!

Manufacturers use different ways of classifying helicals and offsets, which can be confusing when making comparisons. First of all, let's clarify that helicals and offsets are essentially the same thing. A helical is defined as any vane angle that is not a 0° straight fletch. An offset is, quite simply, a minor helical and usually refers to anything between 0° and 2°. A vane that is fletched at greater than 2° appears more twisted due to the way it wraps around the shaft, however, a vane fletched at less than 2° still has a helical "twist", it is just less noticeable.

BLAZER° HELIX JIG

- 3° right helical on vanes up to 2.5" (64mm) long
- Fits standard shafts 0.293 -0.306" (7.4 - 7.8mm) OD
- 3 or 4 fletch (4 at 90° or 60°x120° apart)

1344 — Blazer[®] Helix Jig



BLAZER° STRAIGHT JIG

- Straight fletch on vanes up to 2.125" (54mm) long
- Fits shafts with 0.25" (6mm) OD or smaller
- 3 or 4 fletch (4 at 90° or 60°x120° apart)

1345 — Blazer° Straight Jig




THE BIG JIG

- 3° right helical or 1° right offset on vanes up to 4" (102mm) long
- Fits standard shafts 0.293 -0.306" (7.4 - 7.8mm) OD
- •3 or 4 fletch (4 at 90° or 60°x120° apart)

1320 — The Big Jig









Throat Size .120" (3.05 mm) 6.5 grains (421 mg)



.120" (3.05 mm) 7.0 grains (454 mg)

A NOCK°



Throat Size .120" (3.05 mm) 8.0 grains (518 mg)

H.E. NOCK





Double-lock throat

10141 — 12 pk **10142** — 100 pk **10143** — 1000 pk



Throat Size .109" (2.77 mm) 12.0 grains (778 mg)

Fits .204" shafts

- Double-lock throat
- Raised index

10151 — 12 pk **10152** — 100 pk **10153** - 1000 pk



Throat Size .120" (3.05 mm) 7.0 grains (583 mg)

SMOOTH RELEASE

INSERT NOCK

Fits .231" shafts

- Double-lock throat
- Recessed index

401023 — 12 pk 401024 - 100 pk **401025** - 1000 pk



Throat Size .120" (3.05 mm) 9.0 grains (583 mg)

SIGNATURE[®] NOCK



Fits **.246"** shafts (standard carbon siz

- Smooth throat
- Raised index

1006 — 12 pk 1008 - 100 pk 1009 - 1000 pk



- Single lock throat for ultimate accuracy
- Raised index

401033 - 12 pk 401034 - 100 pk **401035** - 1000 pk

BLAZER° NOCK



- Double-lock throat
- Raised index

1003 — 12 pk 1004 - 100 pk **1005** — 1000 pk

ALL NOCKS ON THIS PAGE **AVAILABLE IN THESE COLORS:**

TRANSLUCENT COLOR CHOICES



RU

CL

KW

Kiwi



TG Tangerine







Apricot







Purple



RS Rose Pink

SOLID COLOR CHOICES





BK

TL

Teal





RD

NO Neon Orange



WH

White

NY

Yellow



NG Neon

SB Satin Blue





PRESS FIT NOCK INSTALLATION: Using bowstring wax can be helpful for tight fitting nocks, simply apply wax to the nock shank, insert while rotating until the nock is in the appropriate position.

NEVER push the nock ears against a hard surface, use pliers to twist into place, or bite the nock.





Small Throat Size .106" (2.69 mm) 5.0 grains (324 mg)



Standard Throat Size .120" (3.05 mm) 5.0 grains (324 mg)

Throat Size .120" (3.05 mm) 5.0 grains (324 mg)

BLAZER° PIN NOCK

Small Throat

- Marked with the letter "R"
- Raised index

10161 — 12 pk **10162** — 100 pk **10163** - 1000 pk

Standard Throat

- Marked with the letter "V"
- Raised index

10071 — 12 pk **10072** — 100 pk **10073** — 1000 pk

SMOOTH RELEASE PIN NOCK

- Marked with letter "M"
- Redesigned to fit broader range of pin sizes
- Smooth throat and short ears
- Raised index

401030 — 12 pk **401031** — 100 pk **401032** — 1000 pk



PIN NOCKS

INSTALLATION:

DO NOT use excessive force to install the pin nock onto the adapter as this could cause cracks in the nock and lead to nock failure.



All Bohning Pin nocks now accommodate a broader range of pin adapter brands!



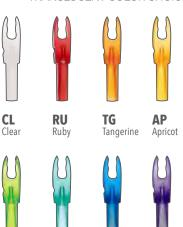
0 PRO TIP

INSPECTING YOUR NOCK

The smallest crack in your nock can lead to a major failure on your next shot. Just like your arrow shaft, it is important to inspect your nock before every shot. Nock damage often occurs at the target when arrows come into contact with each other. For example, you may graze one of your arrows, creating a tiny crack in the shoulder of your nock. From that crack, other minuscule cracks may be radiating deep into the nock, potentially propagating into a major fracture the next time the arrow is shot. This of course could harm you and damage your equipment. When in doubt, replace the nock.

ALL NOCKS ON THIS PAGE **AVAILABLE IN THESE COLORS:**

TRANSLUCENT COLOR CHOICES







PU Purple



LM

Rose Pink









SB Satin Green Blue

Neon



Throat size .115" (2.92 mm) Weight dependent on size - see below

CLASSIC NOCK

- Glue-on nock for swedged end aluminum, wood and fiberglass shafts
- Index and alignment feature

AVAILABLE SIZES:

- 5/16" (7.94 mm) Avg. Weight: 10.0 grains (648 mg)
- 11/32" (8.73 mm) Avg. Weight:13.0 grains (842 mg)

10131 — 12 pk **10132** - 100 pk 10133 - 1000 pk







11.0 grains (713 mg)

TRANSLUCENT COLOR CHOICES











Purple Brown



Navy

9.0 grains (583 mg)

CROSSBOW NOCK

.300" Half Moon Nock (7.70 mm) .300" Flat Nock (7.70 mm)

401008 — 12 pk **401009** — 100 pk 401010 - 1000 pk **401014** — 12 pk

401015 — 100 pk **401016** - 1000 pk







Throat size .118" (3 mm) 8.5 grains (551 mg)

APEX NOCK

 Glue-on nock for shafts with an O.D. of 0.197" (5 mm)

401007 - 1000 pk









CLASSIC, APEX, T NOCK AND LEGEND NOCK: To install, simply apply 3-4 drops of Fletch-Tite Platinum, Blazer Bond, or Fletch-Fuse to the tapered end of the shaft. Use light pressure, twist the swedged nock on to the tapered end one full rotation until fully seated.



Weight dependent on size - see below

TNOCK

• Glue-on nock for swedged end aluminum, wood & fiberglass shafts

AVAILABLE SIZES:

- 1/4" T Nock (6.35mm)
 - Throat size: 0.105" (2.67 mm) Average Weight: 6.0 grains (388 mg)
- 9/32" T Nock (7.14 mm)
 - Throat size: 0.115" (2.92 mm) Average Weight: 8.0 grains (519 mg)
- 5/16" T Nock (7.94 mm)
- Throat size: 0.115" (2.92 mm) Average Weight: 14.0 grains (907 mg)
- 11/32" T Nock (8.73 mm)
 - Throat size: 0.105" (2.67 mm) Average Weight: 15.0 grains (972 mg)

1054T - 12 pk **1055T** — 100 pk 1056T - 1000 pk

SOLID COLOR CHOICES TRANSLUCENT COLOR CHOICES







Throat size .105" (2.67 mm)

LEGEND NOCK

• Glue-on nock for swedged end aluminum, wood and fiberglass shafts

AVAILABLE SIZES:

- 9/32" Legend Nock (7.14 mm) Average Weight 8.0 grains
- 5/16" Legend Nock (7.94 mm) Average Weight: 11.0 grains (713 mg)

1057 - 12 pk **1058** — 100 pk **1059** — 1000 pk TRANSLUCENT SOLID COLOR



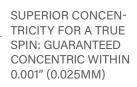


SCREW-IN

AVAILABLE IN 6, 12, 120, AND 1,200 PACKS (SPECIFY PACK SIZE WHEN ORDERING)

BULLET POINTS AND CONCAVE POINTS





ENGINEERED FOR EASY REMOVAL FROM TARGET

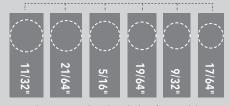
INDUSTRY-LEADING WEIGHT TOLERANCES: GUARANTEED ± 0.25 GRAINS (16.2 mg)



SCREW-IN POINT FIT GUIDE

PLACE YOUR SHAFT HERE

(start at largest diameter and move right until white dotted line is not visible)



(see conversion chart below for metric)

TO FIND OUT WHICH POINT FITS YOUR ARROW VISIT WWW.BOHNING.COM

O PRO TIP:

Coat the threads of the screw-in point with a solid wax, like Tex-Tite, Seal-Tite, or Grit Guard, prior to installing as this will help prevent it from loosening.

	CONVERSION CHAR	Т
17/64"	0.266"	6.75 mm
9/32"	0.313"	7.14 mm
19/64"	0.296"	7.54 mm
5/16"	0.313"	7.95 mm
21/64"	0.328"	8.33 mm
11/32"	.0344"	8.74 mm

PREMIUM POINTS

GLUE-IN

PIN POINTS

		SIZE	WEIGHT GRAIN (GRAM)	Arrow Manufacture	PART#
			100 gn (6.5 g)		851036
A	-	PS23	150 gn (9.7 g)	Black Eagle	851037
			180 gn (11.7 g)		851038
			120 gn (7.8 g)		851039
			180 gn (11.7 g)		851040
		PS27	210 gn (13.6 g)	Black Eagle	851041
			250 gn (16.2 g)		851042
			100 gn (6.5 g)		851030
	-	Tank 23D/	120 gn (7.8g)	Carbon	851031
		X Buster (350 - 500 Spine)	150 gn (9.7 g)	Express _*	851032
			180 gn (11.7 g)		851075
			120 gn (7.8 g)		851063
		X Buster (600 - 700 Spine)	150 gn (9.7 g)	Carbon Express _°	851064
			180 gn (11.7 g)		851065
		LineJammerPro	100 gn (6.5 g)		851047
			120 gn (7.8 g)	Carbon Express	851048
			150 gn (9.7 g)		851049
			150 gn (9.7 g)		851068
		Tank 27	180 gn (11.7 g)	Carbon	851069
	-	Tank 27	210 gn (13.6 g)	Express _®	851070
			250 gn (16.2 g)		851071
			150 gn (9.7 g)		851001
A		2312	200 gn (13.0 g)	Easton∘	851002
			150 gn (9.7 g)		851003
		2314	200 gn (13 g)	Easton∘	851004
		2315	150 gn (9.7 g)	Easton∘	851005
			200 gn (13.0 g)		851006
			150 gn (9.7 g)		851028
		2318	200 gn (13.0 g)	Easton₀	851029
		AF	200 gn (13.0 g)	_	851007
		2712	300 gn (19.4 g)	Easton∘	851008
			100 gn (6.5 mg)		851094
	-	FatBoy	150 gn (9.7 mg)	Easton₀	851095
			180 gn (11.7mg)		851096

PRO TIP:
To install glue in points use Ferr-L-Tite for aluminum arrows and Ferr-L-Tite Cool Flex for carbon arrows or carbon hybrid arrows.

PIN POINTS (CONT.)

			WEIGHT	ARROW MANUFACTURE	
		SIZE	GRAIN (GRAM)	MANUFACTURE	PART # 851033
			100 gn (6.5 g)		
		SuperDrive 23	120 gn (7.8 g)	Easton∘	851034
A			150 gn (9.7 g)		851035
			100 gn (6.5g)		851050
		SuperDrive 25	150 gn (9.7 g)	Easton∘	851051
H			180 gn (11.7 g)		851052
		Company 07	150 gn (9.7 g)	Easton∘	851066
		SuperDrive 27	180 gn (11.7 g)	Easton∘	851067
Λ		9.3 Max	100 gn (6.5 g)	Gold Tip₀	851053
			120 gn (7.8 g)		851054
			150 gn (9.7 g)		851055
			120 gn (7.8 g)		851072
		Triple X	180 gn (11.7 g)	Gold Tip∘	851073
			210 gn (13.6 g)		851074
			100 gn (6.5 g)		851060
		NVX 23	150 gn (9.7 g)	Victory _°	851061
			180 gn (11.7 g)		851062
		NVX 25	100 gn (6.5 g)	Victory _°	851056
		NVA 25	120 gn (7.8 g)	VICTORy•	851057
		NVX 25 HV	100 gn (6.5 g)	Victory _°	851058
		NVA 23 IIV	120 gn (7.8 g)	victory	851059
			120 gn (7.8 g)		851043
		NVX 27	180 gn (11.7 g)	Victory _*	851044
		14 V Z /	210 gn (13.6 g)	victory.	851045
			250 gn (16.2 g)		851046

BREAK-OFF

0.166"/4.22 mm Type I 100-110-120 gn (6.5-7.2-7.8 g) For shafts up to 0.218" (5.54mm) 851025 0.166"/4.22 mm Type II 100-110-120 gn (6.5-7.2-7.8 g) For shafts 0.219"-0.228" (5.56-5.79mm) 851026 0.166"/4.22 mm Type III 100-110-120 gn (6.5-7.2-7.8 g) For shafts 0.219"-0.228" (5.56-5.79mm) 851026		SIZE	WEIGHT GRAIN (GRAM)	SHAFT O.D.	PART#
Type II 100-110-120 gn	A		3		851025
0.106-74.22 mm 100-110-120 gil 0.229" (5.82mm) 851027	1		3	0.219"- 0.228"	851026
			3	0.229" (5.82mm)	851027











SEAL-TITE®

- Silicone-based bowstring wax
- Odorless and waterproof
- Box container made from 100% recycled plastic
- Vegan

1360 — 0.92 oz Tube (28 grams) **1360Box** — 1 box 1.41 oz

(40 grams)

BULK OPTIONS:

1631 - 24 tubes 1631BOWL - Bowl and 24pk 35001 - 250 tubes **3500** - 500 tubes

1631Box — 24 boxes **35001Box** — 250 boxes 3500Box - 500 boxes

TEX-TITE

- Natural-based bowstring wax
- Waterproof
- Industry standard for over 70 years
- Box container made from 100% recycled plastic

1306 — 0.92 oz Tube (28 grams)

1306Box — 1 box 1.41 oz (40 grams)

BULK OPTIONS:

1630 — 24 tubes 1630BOWL - Bowl and 24pk 32001 - 250 tubes **3200** - 500 tubes

1630Box - 24 boxes 32001Box - 250 boxes **3200Box** — 500 boxes

XCCELERATOR WAX®

- Softens at a low temperature
- Odorless and waterproof
- Fast saturation
- Reduces friction on slides, wheels and rollers
- Vegan

1365 — 0.51 oz Tube (14.5 grams)

BULK OPTIONS:

1634 — 16 tubes 1634BOWL - Bowl and 16 pk 1365-250 - 250 Tubes

STRING SHIELD®

- Silicone-based liquid wax
- Sponge-top applicator
- Odorless and waterproof
- Vegan

301019 — 1.18 oz tube (35 ml)

BULK OPTIONS: 301019-16 - 16 Tubes 301019-250-250 Tubes

PRO TIP

STRING SHIELD'S™ liquid formula

penetrates fibers of

individual strands

on string.

GRIT GUARD™

- Non-tacky bowstring wax formula prevents dirt from collecting on strings
- Odorless and waterproof
- Premium conditioners
- Convenient drop side box container made from 100% recycled plastic
- Vegan

301026 — 1 box 1.41 oz (40 grams)



1631BOWL





1630BOWL 1634BOWL PRO TIP: SEAL-TITE and TEX-TITE are available in convenient and simple to use drop side boxes for the easiest bow string wax application on the market. No more wax melting out of a tube and all over your bow case and expensive equipment.

- OPRO TIP: OTHER USES FOR SEAL-TITE, TEX-TITE, AND GRIT GUARD™
- Apply to nock shank on press-fit nocks for easier insertion and indexing.
- Apply to pin bushings for easier installation and indexing of tight-fitting pin nocks.
- Apply to point and broadhead threads to keep them from loosening and to help prevent rust.

	BOWSTRING APPLICATION:				
SEAL-TITE	TEX-TITE	XCCELERATOR WAX	STRING SHIELD	GRIT GUARD	
STEP 1 (ALL	STEP 1 (ALL WAXES): Start with a clean string: using a rag dipped in warm water, or by wrapping a serving thread around the string and moving it up and down, remove dirt and old wax.				
SEAL-TITE TEX-TITE XCCELERATOR WAX			STRING SHIELD	GRIT GUARD - SEAL-TITE BOX - TEX-TITE BOX	
STEP 2:					
		STEP 2:	Step 2:	Step 2:	
Warm the tub	oe of wax by r	STEP 2: olling it between your hands.	Step 2: Apply thin coat to	Step 2: Lower the sides of the applicator box and apply wax liberally	
		V			
Remove the I Apply wax lib	id and push o erally to bow	olling it between your hands. or twist the bottom to move the wax up in the tube.	Apply thin coat to	Lower the sides of the applicator box and apply wax liberally	

DOWETDING ADDITION

warms, it melts into the string fibers.



FLETCH-TITE PLATINUM

- Solvent-based glue designed for vanes, feathers and swedged nocks
- Works on carbon, aluminum, wood, fiberglass, wraps and painted shafts
- Clamp time 5 minutes, cure time 24-48 hours
- The archery industry's most flexible and durable glue
- If you have a pint, quart, or gallon of Platinum that has thickened, try Bohning's Platinum Thinner on page 47
- Industry standard for over 70 years

1301 — 3/4 oz Tube (22.1ml)

BULK OPTIONS:

301040 - 40 pk

301030 — 200 pk

301006EQ— 6 pk*

 $301040EQ - 40 pk^*$

 $301030EQ - 200 pk^*$

EQ Come in clamshell package

1356 — Pint (473.1 ml)

1357 — Quart (946.4 ml)

1358 — Gallon (3.79 I)

INSERT IRON™

Designed for points and

Works on all shaft types

(72 hours if air is dry)

(29.6 ml)

48 hour cure time

1317 — 1 oz Bottle

inserts

*Packed to meet "Excepted Quantities" International ocean and air transportation requirements in order to reduce dangerous goods fees.

▲ WARNING: Cancer and Reproductive Harm www.P65Warnings.ca.gov



FLETCH FUSE™

- Instant glue designed for vanes, points, inserts and swedged nocks
- Works on all shaft types
- Clamp time 30 seconds, cure time 2 hours
- Budget-friendly

301025 — 1/2 oz Bottle (17.2 ml)

BULK OPTIONS 301025-24 - 24 Bottles **301025BOWL** - Bowl and 24 pk



BLAZER BOND

- Instant glue designed for vanes, points, inserts and swedged nocks
- Works on all shaft types
- Clamp time 20 seconds, cure time 2 hours
- Use a very thin bead or several dots spread out for best adhesion
- Works well in humid conditions

301015 — 1/2 oz Bottle (17.2 ml)

301016 — 1 oz Bottle (29.6 ml)



DISPENSER BOTTLES

- 2 oz (59.1 ml) bottle for use with Fletch-Tite Platinum
 - Deluxe bottle has a smaller opening for easier/ cleaner application

1303 — Regular

1304 — 6 pk regular (red) replacement nozzles and caps

13031 — Deluxe **13032** — 6 pk deluxe (white) replacement nozzles and caps

CHOOSE YOUR ADHESIVE

NAME	APPLICATIONS	SHAFTTYPE	CLAMP TIME	CURE TIME (before using arrow)
FLETCH-TITE PLATINUM	Vanes Feathers Swedged nocks	Carbon Cedar Aluminum Fiberglass Wraps Painted	5 Minutes	Minimum: 24 hours 48 hours is best

USEFUL INFORMATION:

- Flexible (non-brittle) bond absorbs shock when shooting into a target repeatedly
- . Does not crack or become brittle
- Along with other applications, use this glue on tip and tail of vanes or feathers for added security.
- Easy jig clean-up simply scrape glue off. Do not use knife or any sharp instruments
- Best in low humidity applications.
 Two year expiration on unopened tubes.
- . Do NOT store solvent-based adhesives in the refrigerator.

NAME	APPLICATIONS	SHAFTTYPE	CLAMPTIME	CURE TIME (before using arrow)
BLAZER® BOND**	Vanes Points Inserts Outserts Swedged nocks	Carbon Cedar Aluminum Fiberglass Wraps Painted	20 Seconds	2 Hours

USEFUL INFORMATION:

- Fastest curing time.
- Instant, rigid-bonding glue.
 Medium viscosity (Bohning's most liquid CA glue).
- Begins curing on contact.
- · Best for high humidity application.
- One year expiration on unopened tubes.
- ** All Cyanoacrylate (CA) glues may leave white marks on the shaft. Carefully use acetone to wipe this off, use discretion around wraps and inks

NAME	APPLICATIONS	SHAFT TYPE	CLAMP TIME	CURE TIME (before using arrow)
FLETCH FUSE**	Vanes Points Inserts Outserts Swedged nocks	Carbon Cedar Aluminum Fiberglass Wraps Painted	30 Seconds	2 Hours

USEFUL INFORMATION

- Instant, rigid-bonding glue . Medium viscosity (thicker than Blazer Bond)
- Begins curing on contact
- Best for high humidity application . One year expiration on unopened tubes
- ** All Cyanoacrylate (CA) glues may leave white marks on the shaft. Carefully use acetone to wipe this off, use discretion around wraps and inks

	NAME	APPLICATIONS	SHAFTTYPE	CLAMP TIME	CURE TIME (before using arrow)
Tibergiass	INSERT IRON	Inserts	Cedar	n/a	48 Hours (72 Hours if air is dry)

USEFUL INFORMATION:

- Strongest glue.
- Insert Iron expands when curing. Hold point or insert in place while curing
- · Cures with moisture best when applied in humid conditions
- One year expiration on unopened bottles
- . DO NOT store in the refrigerator

HOT MELT ADHESIVES

FERR-L-TITE® FOR USE WITH ALUMINUM ARROW

- Designed for points and inserts
- Recommended for wood and aluminum shafts
- Not for carbon shafts
- Heat-reversible on aluminum shafts-high temperature required
- Melting point of 350° F (176.7°C)
- Industry standard for 75 years

1309 — 12 Gram Stick

BULK OPTIONS:

1339 — 1 lb. Brick (453.6 g) **1633** — 16 Sticks (Bulk) 31001 — 250 Sticks (Bulk)



COOL FLEX® FOR USE WITH CARBON ARROW

- Designed for points, inserts and bushings
- Recommended for carbon, aluminum and fiberglass shafts
- Fully cured when it reaches room temperature
- Use hot water for adjustment, replacement or removal
- Melting point of 280° F (137.8°C)

1308 - 12 Gram Stick

BULK OPTIONS:

1368 — 1 lb. Brick (453.6 g) 13081 — 16 Sticks (Bulk) 13082 — 250 Sticks (Bulk)



ALCOHOL BURNER

- Ideal for installation of hot melt adhesives
- Fill with denatured alcohol (not included)
- Holds 4 oz (118.3 ml)

1315 - Burner 1316 - Replacement wick

CHOOSE YOUR ADHESIVE

NAME	APPLICATIONS	SHAFTTYPE	CLAMP TIME	CURE TIME (before using arrow)
FERR-L-TITE	Points Inserts Outserts	Cedar Aluminum	n/a	As soon as it has reached room temperature (approx. 5 minutes)

USEFUL INFORMATION

- · Hot melt adhesive
- · Heat reversible on aluminum shafts flame required
- No expiration.

NAME	APPLICATIONS	SHAFTTYPE	CLAMPTIME	CURE TIME (before using arrow)
COOL FLEX	Points Inserts Outserts Pin Bushings	Carbon Aluminum Fiberglass	N/A	As soon as it has reached room temperature (approx. 5 minutes)

USEFUL INFORMATION:

- Hot melt adhesive (low melt)



PREMIUM FLETCHING **TAPE**

- Designed for feathers and mylar vanes
- Works on all shaft types
- Length 60' (18.3m), width 0.188" (4.8mm)
- Machine-cut without lubricant so no dead zones in the roll
- One roll fletches approximately 40 arrows with 5" (127 mm) feathers



FLETCHING TAPE **DISPENSER**

- Easily apply tape to feathers and mylar vanes
- Keeps tape free of dust and debris
- Refillable; includes 1 roll of premium fletching tape
- Screw holes for easy mounting

801099

NAME	APPLICATIONS	SHAFTTYPE	CLAMP TIME	CURE TIME (before using arrow)
FLETCHING TAPE	Feathers Mylar Vanes	All	N/A	Immediate

USEFUL INFORMATION

- Pressure sensitive adhesive
- No expiration

1649



BASIC FLETCHING INSTRUCTIONS:

- 1. Make sure that jig is correctly set up so that the clamp/arm seats firmly to the shaft for the entire length of the vane. Test this by dry fitting shaft and vane in jig without glue.
- 2. Place vane at the desired height in the clamp/arm to get desired distance from the nock.
- 3. For Fletch-Tite Platinum apply adhesive over the entire vane base. For Blazer Bond and Fletch-Fuse apply several dots of adhesive along the vane base and then use the tip of the bottle to spread the adhesive along the length of the base.
- 4. Clamp the vane in the jig for 5 minutes for Fletch-Tite Platinum, 20 seconds for Blazer Bond and 30 seconds for Fletch-Fuse.
- 5. Carefully remove arrow from the jig, and allow Fletch-Tite Platinum to cure for 24-48 hours, Blazer Bond and Fletch-Fuse for 2 hours before use.

ADHESION TROUBLE-SHOOTING

The best prevention for adhesion problems is to properly clean your arrows using Bohning SSR Powder. **DO NOT clean Bohning Vanes.

Follow the correct clamp and cure time for the adhesive that you are using.

Make sure your fletching area and hands are free from spray lubricants, dust, pet hair, greasy food, chemicals or aerosol sprays. Use the correct amount of adhesive based on the adhesive type.

Clean your jig frequently. For Bohning jigs, a short soak of the arm/clamp/insert in acetone will remove excessive adhesive. Never use a knife to scrape off excess glue. This will cause damage to the jig.

IDENTIFYING FLETCHING ADHESION PROBLEMS

If fletching fails with adhesive remaining on the shaft but not on the fletch, this indicates an incompatibility between the adhesive and the fletch. Ensure the adhesive you have chosen is the correct choice for your fletch.

If the fletching fails with adhesive remaining on the vanes but not the shaft, this would indicate a problem with the arrow shaft. Start by cleaning the arrow shaft using the Bohning SSR Powder, making sure to rough up the shaft surface and then rinse with hot water and allow to dry.

If the fletching fails with the adhesive remaining on both the vane and the shaft, this could indicate a setup problem with the jig, a damaged clamp, inadequate adhesive curing or a possible contamination on the shaft or vanes.

WRAPS

SOLID WRAPS

- Indicate color code when ordering
- 13 wraps per pack
- 4" WRAP (101.6 mm)
- 501031 4" Standard
- 501032 4" Small
- **501033** 4" XS
- **501034** 4" Large
- 501035 4" XL
- 5.5" WRAP (139.7 mm)
- **501071** 5.5" Standard
- **501072 –** 5.5" Small
- **501073 —** 5.5" XS
- **501074** 5.5" Large
- 501075 5.5" XL
- 7" WRAP (177.8 mm)
- **501051** 7" Standard
- **501052** 7" Small
- 501053 7" XS
- 501054 7" Large
- 501055 7" XL

PATTERN WRAPS

- Indicate color code when ordering
- 13 Wraps per pack
- 4" WRAP (101.6 mm)
- 501001 4" Standard
- 501002 4" Small
- 501003 4" XS
- 501004 4" Large
- 501005 4" XL
- 5.5" WRAP (139.7 mm)
- **501061** 5.5" Standard
- 501062 5.5" Small
- **501063 —** 5.5" XS
- 501064 5.5" Large
- **501065** 5.5" XL
- 7" WRAP (177.8 mm)
- 501041 7" Standard
- 501042 7" Small
- 501043 7" XS
- **501044** 7" Large
- 501045 7" XL
- 600 000 000 000 000 000 000 000 000 000 200 000 000 0.00 000

WEIGHT CODE (SEE TABLE PG. 16)



0 PRO TIP: Excellent way to identify the best arrows in a set

WH

WEIGHT CODE (SEE TABLE PG. 16)

TIGER WRAPS WT WRT **GWT**

White Tiger	White & Neon Red Tiger	Green & White Tiger	White & Blue Tiger	Red Tiger
AND THE RESTRICTION OF THE REPORT OF THE RESTRICTION OF THE RESTRICTIO	RESTRICT STATES	M. W. C.	MANUEL MA	

WBT

SOLID AND REFLECTIVE WRAPS

WB

NR

Neon Red

NO

Neon Orange

ОТ

RT

NY

Neon Yellow

NG Neon Green

TL Teal

BL Blue

PU

Purple

HP

Hot

вко

REF

ΥT

GT

TT

PUT

BT

PT

WRAP AROUND NUMBER **DECAL**

- 16 sets of numbers 1-12
- Fits arrows up to standard diameter: 19/64"/ 0.296" (7.54mm)

501012WA

HIGH DEFINITION WRAPS



HIGH DEFINITION WRAPS






WEIGHT CODE (SEE TABLE PG. 16)

VISI-WRAP

- 3 sets of 12 highly reflective decal wraps
- Fits arrows up to standard diameter: 19/64"/ 0.296" (7.54mm)


501018BL — Bohning Logo **501018TS** — Tiger





PRO TIP:
Great way to find arrows in poor lighting conditions



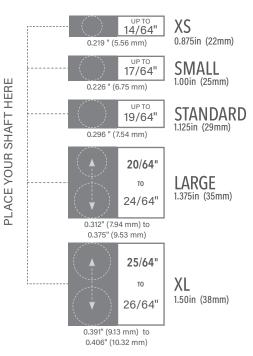


O PRO TIP:

Applying arrow wraps:

Ensure your hands are clean and free of contaminants that may adversely affect adhesion. Remove wrap from backing, placing wrap adhesive side up on a mouse pad or other semi-soft surface. Align shaft with the edge of the wrap and roll with steady motion and downward pressure. Once wrap is applied, roll the arrow between your hands to fully activate the adhesive. Place the index fletching over the wrap seam to help secure the wrap.

ARROW WRAP FIT GUIDE



WEIGHT CODE

WEIGHT OF SINGLE WRAP IN **GRAINS**

	0	2 3	4			
4" WRAP						
XS	4.2gn	5.4 gn	8.4 gn			
	(272mg)	(350 mg)	(544 mg)			
SM	4.8 gn	6.2 gn	9.5 gn			
	(311 mg)	(402 mg)	(616 mg)			
STND	6.0 gn	7.7 gn	11.9 gn			
	(389 mg)	(499 mg)	(771 mg)			
LG	6.5 gn	8.4 gn	13.0 gn			
	(421 mg)	(544 mg)	(842 mg)			
XL	7.2 gn	9.2 gn	14.3 gn			
	(467 mg)	(596 mg)	(927 mg)			
	5.5"	WRAP				
XS	5.8 gn	7.4 gn	11.5 gn			
	(376 mg)	(480 mg)	(745 mg)			
SM	6.6 gn	8.5 gn	13.1 gn			
	(428 mg)	(551 mg)	(849 mg)			
STND	8.3 gn	10.6 gn	16.4 gn			
	(538 mg)	(687 mg)	(1063 mg)			
LG	9.0 gn	11.5 gn	17.8 gn			
	(583 mg)	(745 mg)	(1153 mg)			
XL 9.9 gn		12.7 gn	19.7 gn			
(542 mg)		(823 mg)	(1277 mg)			
7" WRAP						
XS	7.4 gn	9.4 gn	14.6 gn			
	(480 mg)	(609 mg)	(946 mg)			
SM	8.4 gn	10.8 gn	16.7 gn			
	(544 mg)	(700 mg)	(1082 mg)			
STND	10.5 gn	13.5 gn	20.9 gn			
	(680 mg)	(875 mg)	(1354 mg)			
LG	11.4 gn	14.6 gn	22.7 gn			
	(739 mg)	(946 mg)	(1471 mg)			
XL	12.6 gn	16.2 gn	25.1 gn			
	(816 mg)	(1050 mg)	(1626 mg)			

- HIGH DEFINITION MATERIAL
- 2 = NEON MATERIAL
- 3 = SOLID COLOR MATERIAL
- = REFLECTIVE MATERIAL

CUSTOM VANES AND WRAPS

CUSTOM ARROW WRAPS AND BLAZER VANES

- Color options:
 - Wraps: All colors including patterns
- Blazer Vanes:- Solid colors only
- Order 50 wraps minimum
- Order 1,000 vanes minimum (must be single color)
- Call 231-229-4247 for more info or email: info@bohning.com

ARTWORK CAN BE PROVIDED OR WE CAN CREATE IT FOR YOU!





2"LENGTH (50.8 mm)

BloZer

Blater

Blater

OPRO TIP

Made out of the ultra-durable Blazer vane material. Time-

tested, performance

proven.



(a) PRO TIP: Introduced in 2004, the Blazer Vane was designed for hunters and target shooters alike. The Blazer vane allows you to switch from field points to broadheads with minimal adjustment. This revolutionary product is still the #1 vane in the world.



10831 - 36 pk 10832 - 100 pk 10833 - 1000 pk



STIFFNESS: 6.0





Blazer

Blater

Blater



6.1 GRAINS

(395 mg)



Neon Green

SB

Satin Blue

WT

White Tiger

WH













SL

Silver

RD Red

KW

PU



Blazer

Blater

0.53"HEIGHT (13.5 mm)

NO Neon Orange

HP

ОТ

PT Pink Tiger

Orange Tiger





Blazer





BKO

NY

Neon Yellow

Blackout



101042CT

101042HS





PUT Purple Tiger



Realtree® BR or WH





Reader's Choice Gold Best Fletching since 2005.

- Bowhunting World

























ALL COLOR VANE AND WRAP COMBO PACKS

• Designed to take arrow personalization to a new level with matching Blazer® vanes and wraps

101042


- Includes:
 - 12 arrow wraps (standard size)
 - 36 True Color Blazer® vanes



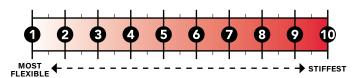








© PRO TIP: One factor in choosing a vane is its stiffness. Bohning has developed a stiffness scale to help you dial in your perfect arrow setup. On a 1 to 10 scale, 1 is the most flexible and 10 is the stiffest.





10831 - 36 pk **10832** — 100 pk 10833 - 1000 pk



STIFFNESS: 6.0



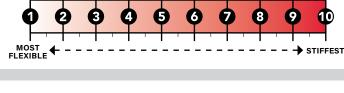


















0

PRO TIP Same great Blazer vane with

enhanced

graphics





Block



HS





Red and

White Flam



DC Digital Camo

CAMO



CT

LE





B&W Flying Tiger Shark







PC Pink















BF Barred Feather



CONF







 Designed to take arrow personalization to a new level with matching Blazer® vanes and wraps

101040


- Includes:
 - 12 arrow wraps (standard size)
 - 24 True Color Blazer® vanes
 - 12 white Blazer® vanes











101040WSPT

No other vane manufacturer does color like Bohning. Our 4 color printing process gives us the ability to make you stand out in the crowd. With over 50 color choices of Blazer Vanes, you can make your arrow set-up unique. Remember at Bohning: "It's In Our Vanes!"



WH/NG

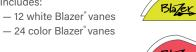
and Neon Green





- Includes:

101050 — 36 pk





VANE SYMBOL LEGEND











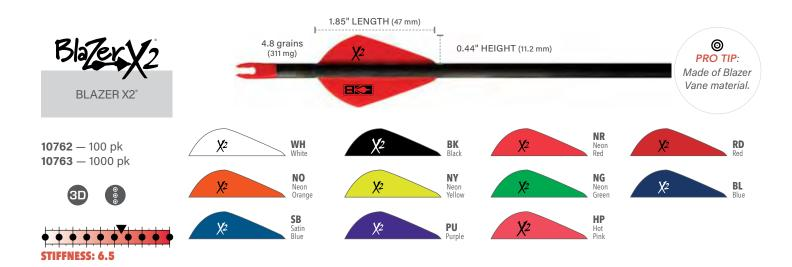





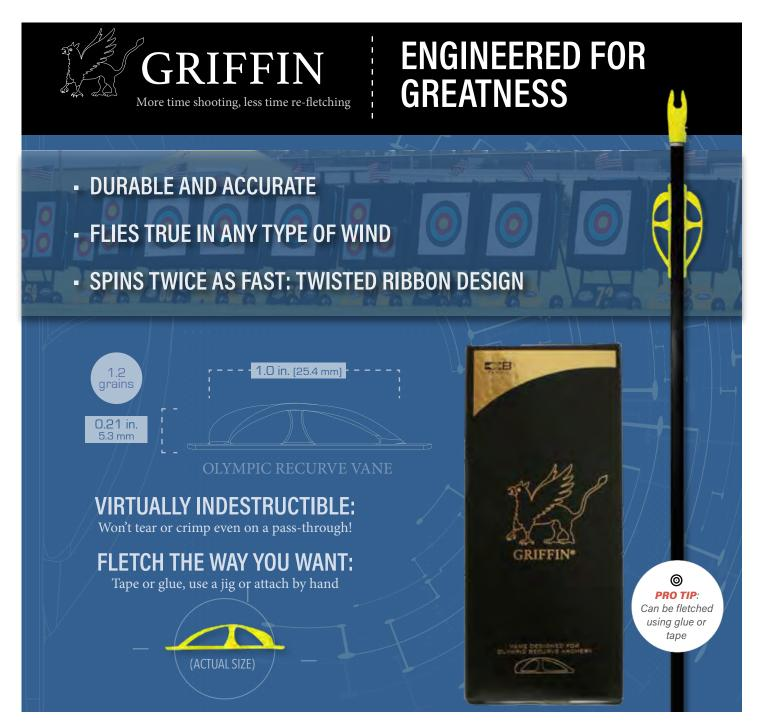




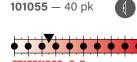








- For Olympic recurve and compound using micro-diameter arrows
- Only 1.2 grains in weight (78 mg)
- Made of extremely durable, non-deforming vane material
- Twisted ribbon design aids in arrow rotation spins twice as fast as mylar style vanes
- Provides stable, accurate flight in any wind conditions
- Straight base makes fletching easy
- Includes clamp adapter for Pro Class style jigs





вко

NY

SB

Satin Blue

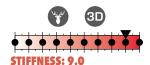
Bright Yellow

%HEAT

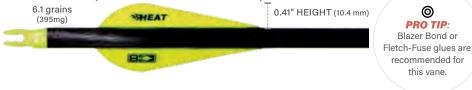
HEAT VANE


 Made out of the ultra-stiff Heat® vane material for maximum arrow stabilization, arrow control, and quiet flight

101036 — 36 pk **101037** — 100 pk **101038** — 1000 pk



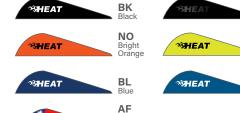
2.5" LENGTH (63.5 mm) 6.1 grains 0.41" HEIGHT (10.4 mm) SHEAT (395mg) 83





👻 HUNTING

VANE SYMBOL LEGEND



HEAT

American Flag

X3° VANE

Heat® vane material for maximum arrow stabilization, arrow control, and quiet flight

101051 — 36 pk **101052** - 100 pk 101053 - 1000 pk

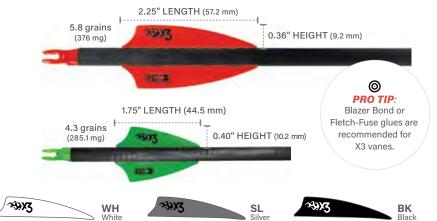







1.75" AND 2.25" VANE (44.5 mm and 57.2 mm)











 Made of ultra-stiff vane material

101033 — 36 pk 101034 - 100 pk **101035** — 1000 pk





Flag



X VANE

 Made of Blazer[®] vane material

10771 — 36 pk 10772 - 100 pk 10773 - 1000 pk





3.5" VANE (88.9 mm)

STIFFNESS: 5.8

















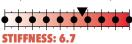



2.25" VANE (57.2 mm)



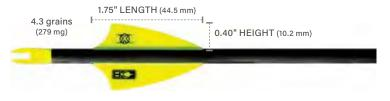






















ALL BOHNING VANES ARE:





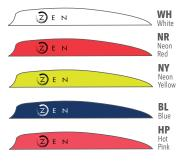


3D 3D

- Made of Blazer[®] vane material
- Solves clearance issues when using large diameter shafts

101047 — 36 pk **101048** — 100 pk **101049** — 1000 pk

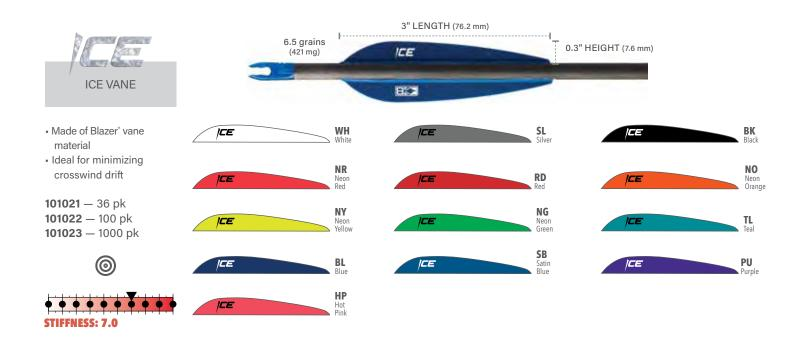








ALL BOHNING VANES ARE:

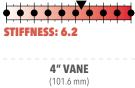


material

10501 — 36 pk **10502** — 100 pk

10503 - 1000 pk







STIFFNESS: 5.7











BRUIN

- Dual-retainer, 4 arrow quiver
- Molded hood and liner for quiet storage of any broadhead style
- High-impact composite stem provides the strength of metal without the weight
- Updated built-in hook eliminates vibration and allows easier hanging
- Equipped with the Lever-Lock mounting system

201030 — Indicate hood and liner color

HOOD COLOR CHOICES







мос Mossy Oak® Break-up Country

KH

Kryptek® Highlander

RE Realtree® Edge







201030CFRD







201030BKBK

201030CFBK

LINER COLOR CHOICES







* Red liner available only with black or carbon fiber hoods

LYNX°

- Dual-retainer quiver
- Molded hood and liner for quiet storage of any broadhead style
- Lightweight, durable molded stem
- Equipped with the Lever-Lock mounting system
- For standard carbon arrows

1038 - Black 201013RE — Realtree Edge° **201013MOC** — Mossy Oak[®] Break-Up Country

HOOD COLOR CHOICES



BK Black













NEW 201030KH



201013RE





LEVER LOCK

- Secure mounting system
- Easily attached to quiver
- Quiet (doesn't click)

1073 - Lever Lock

POCKET QUIVER

- Dimensions: 3.75" x 5.125" x 1.25" (95 mm x 130 mm x 32 mm)
- Convenient, secure, holds any arrow diameter
- Attach to pocket, belt, or pack
- Put one in each pocket to hold one dozen arrows
- Prevents damage to arrows and unclutters your pack
- Made in USA

201035BK - Pocket Quiver **201035BK-10** - 10 Pack

Replacement Parts 201036BK - Body 201037BK - Clip 201038 - Retainer Cap









Securely holds 6 arrows or bolts

POCKET QUIVER SNAPFIT DISPLAY

Order 12 Pocket Quivers and receive a free SNAPFIT table top display. Great for impulse point of purchase buying

201035BK-12SF





ADULT BOW CASE

- Dimensions: 44.5" (113 cm)
 x 19.5" (50 cm)
- Fits bows up to 37" (94cm) axle to axle
- Large outer storage pocket and zippered interior mesh pocket
- Made of premium Cordura[®] Nylon

701037



BK Black Sky



ADULT BOW CASE INTERIOR - COLOR MAY VARY Interior dimensions: 43.5" x 18" (110.5 cm x 45.7 cm)

THE SHELTER

BOW CASE

- Dimensions: 46"(117 cm) x 18.5" (47 cm)
- 4 outer pockets, including one arrow pocket
- Made of premium Cordura^o Nylon

701045CAMO

The Shelter, Sling/ Case Combo

701043CAMOCase Only

SLING

- Fits bows from 28"
 (71 cm) to 38" (97 cm) axle
 to axle
- 2 outer accessory pockets
- 2 end clips for added security

701044BK — Bow Sling Only







SHELTER BOW CASE INTERIOR Interior dimensions: 44.5" x 18" (113 cm x 46 cm)

USE CARRYING HANDLE, STRAP, OR SLING. PERFECT WAY TO CARRY AND PROTECT YOUR BOW.







BOW CASES

YOUTH BOW CASE

- Dimensions: 40" (102 cm)
 x 15.8" (40cm)
- Fits most youth bows (including Genesis°)
- Outer arrow storage pocket and 3 zippered interior pockets

701036





YOUTH BOW CASE INTERIOR Interior dimensions: 38" x 15" (96.5 cm x 38.1 cm)

TUBE QUIVER

- Dimensions: 19" (48 mm)
- 2 high capacity, durable, solid base arrow tubes
 - Each tube easily fits 6
 STD sized arrows
- Ambidextrous
- Mesh storage pocket

701029





(2) Arrow Tubes: 18"+ (457 cm) long - 1.2" (30 cm) I.D.



ACCESSORIES

SHOOTER STOOL

- Double stitched and reinforced bag with multiple storage compartments and built in cooler
- 3 carrying options (hand, shoulder strap, backpack with chest clip)

701058BK — Stool with arrow tubes/umbrella holder

701055BK — Stool only

O PRO TIP:

STOOL CAPACITY: 300 pounds (136 kg)





ADULT TARGET QUIVER

- 4 high capacity, durable, solid base arrow tubes
 Each tube easily fits 6 standard sized arrows
- 2 zippered storage compartments:
- Easy to access mesh and pencil storage areas
- Constructed with premium Cordura® and Ripstop nylons
- Superior durability and water repellent
- Fits up to 3" (7.5 cm) belt





Arrow Tubes: 17" (43 cm) long - 1.2" (3 cm) l.D. Main Pocket: 11" (28 cm) x 5" (13 cm) Upper Pocket: 4.5" (11 cm) x 5" (13 cm)



ACCESSORY POUCH

- Easy to access pouch with two zippered exterior storage compartments
- Split interior compartment to help keep you organized
- Designed to accommodate the target archer's demands
- Secure locking drawstring pouch closure
- Water resistant
- Strong and comfortable belt Loop - Fits up to 2.5" (6 cm) belt



Dimensions: 6.25" (16 cm) Width 5.75" (15 cm) Height 3.5" (9 cm) Depth



SLIP-ON ARMGUARD

- Durable yet flexible and soft compression-fit material
- Easy on and off; protects the entire forearm

801009

SLIP-ON ARMGUARD SIZING (APPROXIMATE)						
SIZE	LENGTH	SMALL END RELAXED	LARGE END RELAXED	SMALL END STRETCHED	LARGE END STRETCHED	
S	8" (20.3 cm)	5.5" (14.0 cm)	8" (20.3 cm)	9" (22.9 cm)	12" (30.5 cm)	
М	9" (22.9 cm)	7" (17.8 cm)	9" (22.9 cm)	12" (30.5 cm)	14" (35.6 cm)	
L	9" (22.9 cm)	11" (27.9 cm)	12.5" (31.8 cm)	15" (38.1 cm)	18" (45.7 cm)	

color choices






WEB ARMGUARD

- Open design for maximum ventilation
- Durable and flexible, with adjustable elastic bands for easy on and off

801040BK




D-FLECTOR ARMGUARD

- Durable polycarbonate armguard
- Adjustable soft nylon straps
- Contoured design with a raised center

801092

solid color choices



translucent color choices





3-STRAP ARMGUARD

- Made of heavy-duty cordura double stitched to prevent fraying
- Protects arm and holds loose clothing away from bow
- Adjustable quick disconnect buckle straps

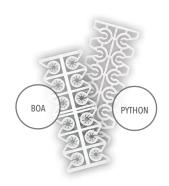
1689



UNIVERSAL ARROW BOX

- Each box holds 12 arrows, up to 36" (91 cm)
- Dimensions: 36.5" x 6" x 2.5" (93 cm x 15 cm x 6 cm)

1623 — 50 pk



"BOA" AND "PYTHON" ARROW PADS

- Boa holds 12 arrows of any size
- Python holds 12 arrows
 Sizes .219" (5.56 mm) to .359" (9.12 mm)

16092 — Boa **801047** — Python



ARROW PEN FERRULES

- 100 pk black ferrules
- Works with standard size carbon arrows and stick pens similar to PaperMate®
 1.0mm (not included)

990004BK



PRO TIP

Turn arrow
scraps into fletching
showpieces. Our Arrow
Pen Ferrules easily turn a
broken arrow piece into a
sellable product, or an
advertising tool.



BROADHEAD WRENCH

- Easy-grip construction protects fingers while installing broadheads
- Works with 3 and 4 blade broadheads
- Excellent price point
- Color may vary

1619





BOW GRIP/SIGHT WINDOW PAD

- Cut-to-fit soft moleskin pads prevent noise and add warmth
- Self-adhesive backing
- 4" x 6" (10 x 15 cm)
- Mossy Oak® Break-Up Infinity

1602 — 2 Pads



WIND CHECK

- Detects the slightest air thermals
- Extremely fine, odorless and environmentally friendly
- Flip-top bottle for easy onehand use

1612 — 0.21 oz (6 grams)



ARROW LUBE

- For easy removal of arrows from targets
- No-mess applicator
- Silicone-based

301023 — 1.18 oz tube (35 ml)

BULK OPTIONS: 301023-16 - 16 Tubes 301023-250 - 250 Tubes 301023BOWL - Bowl + 16 pk

STRING ACCESSORIES

SERVE-LESS PEEP IT®

Serve-less peep site

Durable construction

Time saver installs withoutMade in USA

serving

SERVE-LESS PEEP IT SERVE-LESS PEEP IT 24 PACK

802002 — 1/8"* **802012** — 1/8"* **802003** — 3/16" **802016** — 3/16" **802004** — 7/32" **802014** - 7/32" **802005** — 1/4" 802015 - 1/4"

WITH ALIGNER* WITH ALIGNER - 24 PACK*

802006 — 3/16" **802026** — 3/16" **802007** — 7/32" **802027** — 7/32" 802008 - 1/4"**802018** — 1/4"

THREADED* THREADED - 24 PACK* **802009** — 1/8" **802019** — 1/8"

802010 — 1/4" **802011** — 1/4"


THIS PRODUCT IS NOT DESIGNED TO BE SERVED IN. DOING SO WILL RESULT IN DAMAGE TO YOUR STRINGS.

CONVERSION CHART						
1/8"	0.125"	3.18 mm				
3/16"	0.187"	4.76 mm				
7/32"	0.218"	5.54 mm				
1/4"	0.250"	6.35 mm				



PRO TIP:

PERFECTLY ALIGNED FOR A CLEAR SIGHT PICTURE. The Peep It stays in place even better than a standard tied-in peep sight. It is also available as a Threaded Peep It, which accepts clarifiers, verifiers, and Peep It with aligner.



(0)

PRO TIP:

INSTALL A PEEP SIGHT IN 10 SECONDS!

Bohning's Serveless Peep It® and Anchor Knot are huge time savers because you don't need to serve

No more accidentally cutting or burning your bowstring during the peep removal process!

^{*} available in black (BK) only

STRING ACCESSORIES

ANCHOR KNOT

- Serve-less cable attachment for drop away rest cord
- Time Saver
- Durable construction
- Made in USA

802001 - Anchor Knot **802017** — 24 Anchor Knots

This product is not designed to be served in. Doing so will result in damage to your strings.



color choices



STRING NOCKS

- Creates a positive nocking point for consistent shots
- Quick and easy to install

Hunter (black liner): for 12-14 strand strings -5.4 grains (350 mg)

Cam (red liner): for 16-18 strand strings -7.4 grains (480 mg)

Cam String Nocks

1065 — 6 pk

1068 - 100 pk

1071 — 1000 pk

Hunter String Nocks

1064 — 6 pk

1067 — 100 pk

1070 — 1000 pk



STRING SEPARATOR

- Fast and easy installation of serving, peeps, silencers,
- Easily inserts into strands without damaging, twist into separate strings
- 2" (50.58mm) x .625" (15.87mm) x 1" (25.4mm)

1601 - Separator



KISSER BUTTON

- Helps maintain a consistent anchor point every shot
- · Lightweight and durable, 0.5" (12.7 mm) diameter
- Easy installation with 2 enclosed clips

1664 - Kisser w/ clips 801081 - 100 pk



"SLIM" PEEP

- Durable, high-impact and lightweight
- 3/16" (4.7 mm) sight orifice, small profile for easy installation
- Individual peeps include 12" (30.5 cm) tubing, bulk peeps do not


1668 — Peep with tube **1640** — 50 pk (peep only)



STRING WHISKERS

- Two pieces per package, 4.5" (11.4 cm) long each
- Dampens string noise and oscillations with round whiskers
- Easy to use
- Ties to bowstring

1051 — 1Pair 1635 - 50 Pair



THE STRIP-PRO

- Strips your arrow shaft of all fletchings, glue and arrow wrap
- New and improved handle for better grip/ease of use.
- Safe for all arrows/diameters
- Extra blade storage in Handle
- Replacement blades available

1524 — Strip-Pro **801026** — Blades: 3pk







PRO TIP

TO REMOVE FLETCHINGS:

Use the "Strip-Pro" by Bohning to strip the fletchings from arrow shafts. Clean with SSR powder on a scour pad to prepare for new fletching.

PRO TIP:

3 WAYS TO REMOVE WRAPS:

- 1. Use the "Strip-Pro" to remove the wrap.
- 2. Use a hair dryer to soften the adhesive and peel the wrap.
- 3. Use boiling water to soak the wrapped arrow shafts in and peel the wrap off once softened.

To remove remaining wrap adhesive, use SSR powder on a scour pad in hot water to scrub off.



NEW



SSR

- Concentrated cleaning powder removes dirt, grease, residue and contaminants
- For carbon, aluminum and fiberglass shafts
- Use on a scour pad with hot water to scrub, then rinse

801052 — Single-use pk - 1 tsp (4.9 ml) **801053** — Shaker bottle - 2.65 oz (78.4 ml)

BOW SQUARE

- No more having to guess or clip and unclip the bow square continuously to ensure the loop is in the correct place! Simply slide the indicator back and forth as need to start and finish your D-loop or nock sets.
- Easy to read brace height measurements
- Use your own nocks for the most accurate fit possible
- Use the flat side to check cam lean of your bow

NEED



POWERGRIP

- A blend of tightly braided Spectra and nylon yarn
- Resin coated for durability and good grip
- 0.021" (0.53mm) Contains 75 yards (68.6 m)
- 0.025" (0.64mm) Contains 50 yards (45.7 m)

801034 — 0.021" (0.53mm) **801035** — 0.025" (0.64mm)



NYLON SERVING THREAD

- Traditional nylon serving thread
- Use for end serving, peeps and nocks
- 0.018" (0.46mm) Contains 100 yards (91.4 m)

1616 — 0.018" (0.46mm)



CROSSBOW SERVING THREAD

- Designed for high performance crossbow strings
- 0.030" (0.76mm) Contains 45 yards (41.1 m)

801011BK- 0.030" (0.76mm)



#62 BRAID **SERVING THREAD**

- Braided for superior grip and durability
- 0.021" (0.53mm) Contains 75 yards (68.6 m)
- 0.025" (0.64mm) Contains 60 yards (54.9 m)

1626 — 0.021" (0.53mm) **1627** — 0.025" (0.64mm)



HALO

- 100% tightly braided Spectra suitable for end or center serving
- · Highest durability
- 0.014" (0.36mm) white turns clear when served tightly
- 0.014" (0.53mm) Contains 120 yards (109.7 m)
- 0.021" (0.64mm) Contains 75 yards (68.6 m)
- 0.024" (0.64mm) Contains 45 yards (41.1 m)

801031 — 0.014" (0.36mm) **801032** — 0.021" (0.53mm)

801033 — 0.024" (0.61mm)

color choices

BL



RD

BK



#62 XS **SERVING THREAD**

- 20% stronger than regular serving thread
- 0.018" (0.46mm) Contains 100 yards (91.4 m)
- 0.021" (0.53mm) Contains 75 yards (68.6 m)

801001 — 0.021" (0.53mm) **801010** — 0.018" (0.46mm)



LOOP ROPE

• 0.196" (2.0 mm) BCY #24 polyester D-loop rope

801002 — 39" (1m) **801003** — 100 ft (30.5m)



MINI-SERVER®

- Great for travel and quick fixes
- Eliminates the need for a cable spreader
- 2.06" x 1.4" x 0.875" (52.4 x 35.6 x 22.2 mm)
- Contains 27' (8.2 m) of #62XS 0.021" (0.53mm) serving in black and white

801017 - Server 801024BW - 2 pk spool replacement



COLOR CHOICES











color choices

Neon Green

SERVE-TITE

- · Adjustable tension and smooth thread flow
- 2.25" x 1" x 2.5" (57.2 x 25.4 x 63.5 mm)
- Fits standard serving spool
- No thread included

16150 - Tool Only

CROSSBOW



CROSSBOW LUBE KIT

- Includes:
 - 1 tube of Lightning Lube 1.18 oz (35 ml)
 - 1 tube of Xccelerator Wax 0.57 oz (16.1 grams)

801005



LIGHTNING LUBE™

- Silicone-based, odorless rail lube
- No-mess foam applicator
- Provides a protective film for reduced friction and increased velocity

1363 — 1.18 oz (35 ml) tube **941019** — 16 pk bulk **941019BOWL** - Bowl and 16 pk **1363-250** - 250 Tubes





TOP MOUNT

- Parallel quiver mounting system
- Installs easily to the right or left side of the sight rail without removing the scope
- Slim and adjustable design allows for easy access to arrows and reduction in forward weight of crossbow
- Includes both allen head and thumb screw

801012



MULTI-FLETCHER®

- Fully adjustable to accommodate all arrow diameters including crossbow bolts and micro arrows
- Capable of fletching crossbow bolts up to 0.42" (10.7 mm)
 OD
- Can fletch 1° to 3° right, 1° to 3° left, or straight
- See page 2 for more information

601055 - Multi-Fletcher®



CROSSBOW TOWER®

- Capable of fletching crossbow bolts up to 0.35" (8.9 mm)
- Can fletch bolts either 1û right offset or 3û right helical
- See page 3 for more information

601001 — Crossbow Tower°

CROSSBOW





See page 22 for more information

101033 — 36 pk **101034** — 100 pk **101035** — 1000 pk



CROSSBOW SERVING THREAD

See page 37 for more information

801011BK





CROSSBOW NOCKS

See page 7 for more information

.300" (7.70 mm) Half Moon Nock .300" (7.70 mm) Flat Nock

401008 — 12 pk **401009** — 100 pk **401015** — 1000 pk **401016** — 1000 pk



PROFESSIONAL CRESTING KIT

- The kit includes:
 - One crester (made with maple base)
 - Six 1 oz jars of Crest-Lac paint:
 black, red, yellow, blue, silver, and gold
 - Four paint brushes:
 - Hairline, 1/8" (3.18 mm), 1/4" (6.35 mm) and 1/2" (12.7 mm)
- Adjustable arrow rotation speed of 130-440 RPM
- Ruler with English and metric doubles as pattern rest
- Carbon-brush motor that is quiet and durable
- International versions come with international power supplies that accept 110 or 220V

801083 — Cresting Kit **801084** — Crester Only



DIP KIT

- Includes:
 - 1 glass dip tube
 - 1 arrow hanger
 - 2 pints (946 ml) of white Crest-Lac
 - 2 pints (946 ml) of clear Crest-Lac
 - 3 Dip n' Plug rings
- Dip tube holds up to four arrows at a time
- Tube accommodates up to 11" (28 cm) crown dip

801094 - Dip Kit

801085 — Cresting Kit and Dip Kit Combo

801095 — Dip Tube

801098 — Arrow Hanger

801100 - Dip'n Plug Ring





CROWN DIPPING AND CRESTING

Bohning offers many options for this purpose, ranging from clearcoats to white or colors, in both solvent-based and water-based finishes. Bohning offers water-based Crest-Lac paint, which is very low odor, easy to thin to your desired consistency using distilled water, and is easy to clean up.

Bohning's Fletch-Lac paint is the original solvent-based arrow paint, it is time tested, covers all arrow surfaces extremely well with minimal coats, and thins well with Bohning Fletch-Lac Thinner.

Crown dipping for both Fletch-Lac and Crest-Lac paint, follow the steps below for the best arrow finish:

- 1. Clean arrow shaft.
 - a. For wooden arrows, sand and then wipe with a tack cloth.
 - b. For Carbon or Aluminum arrows, scrub shaft surface with Bohning SSR powder on a scour pad, scrubbing in a single direction, rinse with hot tap water and then stand upright until fully air dry.
- 2. Pour paint into dip tube making sure to adjust the viscosity (thickness) with the correct thinner for the paint that you are using. Stir paint, allow to sit for 20 minutes, pop any surface bubbles in the paint.
- 3. Hang arrows using the Bohning Arrow hanger.
- 4. Plug hollow arrows with Bohning Dip'n Plug ring.
- 5. Dip arrows to the desired depth in the paint, pull out of paint until paint starts to drip, then dip the arrows back into paint. Allow the paint to stream off the shafts until it is just dripping and then hang to dry over a surface that can collect the excess paint.
- 6. Allow paint to dry completely before coating with another paint or clearcoat. If coating with another paint, it is recommended that you lightly sand the painted surface of the shaft and then wipe with a tack cloth.
- 7. Pour leftover paint back into cans to save for the next round of arrows.

Cresting for both Fletch-Lac and Crest-Lac paint.

- 1. Clean arrow shaft.
 - a. For wooden arrows, sand and then wipe with a tack cloth.
 - b. For carbon or aluminum arrows, scrub the shaft surface with Bohning SSR powder and a dish scour pad, scrubbing in a single direction, rinse with hot tap water and then stand upright until fully air dry.
 - c. For Dipped/Painted arrow shafts: Wipe dipped/painted end of shaft with a tack cloth.
- 2. Mix desired paints. Determine your desired cresting pattern.
- 3. Place arrow onto the Bohning Crester, making sure to put the nock end tight against the arrow stop.
- 4. Proceed with cresting the arrow. Leave the crester spinning with the arrow in place until the paint is dry.
- 5. If a clearcoat top coat is desired for the arrow, using Crest-Lac clear is strongly recommended as it will not dissolve the cresting lines.

For unfinished wooden arrows, a finish is essential for the entire arrow shaft.



TRADITIONAL



FLETCH-LAC

- Industry standard for over 50 years top choice of custom arrow shops worldwide!
- Solvent-based cresting paints that dry to a hard, chipresistant finish
- Ground transport only
- Thin with Fletch-Lac Thinner
- Dries on all shafts in less than 24 hours
- Improves fletching adhesion

1412 — 1 oz Jar (17.2 ml)

1105 — Pint (473.1 ml)

1106 — Quart (946.4 ml) 1107 — Gallon (3.79 I)

GLOSS COLOR CHOICES

















FLORESCENT COLOR CHOICES







matte color









CREST-LAC

- Acrylic water-based paint (no VOC)
- Dries to a glossy, extremely hard layer on any shaft in 24-36 hours (based on humidity in drying area)
- Improves fletching adhesion

301011 — 1 oz Jar (17.2 ml)

301014 — Pint (473.1 ml)

301012 — Quart (946.4 ml)

301013 — Gallon (3.79 I)

GLOSS COLOR CHOICES





















FLORESCENT COLOR CHOICES





















@ PRO TIP: If thinning is

desired, use distilled water **NOT** paint thinner



FLETCH-LAC THINNER

- For use with all Fletch-Lac products
- Not for use with adhesives or Crest-Lac products

1131 — Pint (473 ml)

1132 — Quart (946.4)

1133 — Gallon (3.79 I)



FLETCH-LAC SEALANTS

CLEAR & BLUE CLEAR

- Wood shaft seal coat or base dip to maximize adhesion
- Blue Clear produces sharper, brighter colors when dipped over white
- Not recommended for dipping over crested arrows

1124 — BC/CL Pint (473 ml)

1125 — BC/CL Quart (946.4)

1126 — BC/CL Gallon (3.79 I)

SUPERCOAT

- Single coat wood shaft seal
- Cures to a hard protective finish
- Not recommended for dipping over crested arrows

1120 — Supercoat Pint (473 ml)

1121 — Supercoat Quart (946.4)

1122 — Supercoat Gallon (3.79 I)



FEATHER-DRI

- Protect your fletchings from the weather
- Colorless, odorless, water-repellent powder
- Includes bag to shake powder onto fletched feathers
- Environmentally safe

1611



FEATHER TOWER®

See page 3 for more information

601010

NFW

NEW

NEW







FRONT

BACK

BLUE RETRO LOGO HOODIE

Comfortable standard fit sweatshirt with a retro style Bohning Logo. Jersey lined hood and metal eyelets.

- 55/45 cotton/polyester
- Sm-3XL

701060BR

BLUE RETRO LOGO TEE

Lightweight, roomy and highly breathable, these moisture-wicking, value-priced tees feature PosiCharge technology to lock in color and prevent logos from fading.

- 3.8-ounce, 100% polyester interlock with PosiCharge technology
- Sm-3XL

701009BR

SHOOTER JERSEY

- Fabric Content 100% polyester, 3 oz
- Moisture management/antimicrobial performance fabric
- Sm-3XL

701075

NEW





Cozy sweatshirt in our core weight.

- 7.8-ounce, 50/50 cotton/poly fleece
- Air jet yarn for a soft, pill-resistant finish
- Sm-3XL

701061BS

NEW




BOHNING SEASON TEE

An indispensable t-shirt in our classic silhouette

- 5.4-ounce, 100% cotton
- 50/50 cotton/poly
- Sm-3XL

701009BS





 An ultra-breathable cap with the patented Flexfit stretch for a comfortable fit. A silver contrast underbill adds character to this trucker-style cap.



LEATHER PATCH

- Mesh back
- Adjustable snap back

701043LTH



GREEN MESH

- Mesh back
- Adjustable snap back

701043GR

701004BRL



DISTRESSED BROWN

- Bohning's best seller
- Mesh back
- Adjustable snap back

701043TR



REALTREE®

Hook and loop closure

701004RT

FISHBOWL DISPLAY

1630BOWL - Tex-Tite - 24 pk 1631BOWL - Seal-Tite - 24 pk 941019BOWL - Lightning Lube - 16 pk 1634BOWL - Xccelerator Wax - 16 pk 301023BOWL - Arrow Lube - 16 pk 301025BOWL - Fletch Fuse - 24 pk





STOCKED SNAPFIT ™ DISPLAY

- Shelf capacity: 5 lbs (2.3 kg) per 4" panel
- Hook capacity: 1 lb (.45 kg) per hook
- Made from engineeringgrade, recycled plastic
- Hooks attach to panels and columns
- Panels are reversible to hide or show Bohning logo
- Soft urethane feet for nonmarring stability
- Slots in column caps accommodate standard foam board signage
- Compact and lightweight to ship
- Additional/replacement parts available
- Easily combine multiple SnapFit products to create larger displays



CALL A BOHNING REP FOR MORE DETAILS AND ORDERING: 231 - 229 - 4247



SNAPFIT ™ DISPLAY — 8 X 8

- Includes:
 - Sixteen 16" columns
 - Twenty-four 8" plates
 - Includes four stabilizing feet
 - Forty-eight 3" hooks
 - Four 8" shelves

901051



SNAPFIT™ DISPLAY — 8 X 16

- Includes:
 - Sixteen 16" columns
 - Twelve 16" plates
 - Twelve 8" plates
 - Includes four stabilizing feet
 - Sixty-four 3" hooks
 - Eight 8" shelves

901052



SNAPFIT ™ DISPLAY — 16 X 16

- Includes:
 - Sixteen 16" columns
 - Twenty-four 16"plates
 - Includes four stabilizing feet
 - One hundred 3" hooks
 - Eight 16" shelves

901053



SNAPFIT ™ DISPLAY TABLETOP

- Includes:
 - One 16" column
 - Includes one stabilizing foot
 - Ten 3" hooks

901050





BK Black

ADHESIVES

1304 — Dispenser Bottle Regular Nozzles and Caps, 6 pk (red)

13032 — Dispenser Bottle Deluxe Nozzles and Caps, 6 pk (white)

1316 - Alcohol Burner Replacement Wick

1134 — Platinum Thinner* - 1 Pint (473.1 ml)

*PLATINUM GLUE IS FORMULATED TO WORK BEST WITHOUT THINNING. ONLY USE PLATINUM THINNER WITH PINT, QUART, OR GALLON SIZES OF PLATINUM THAT HAVE THICKENED WITH TIME.

CRESTING AND DIPPING

1400 — Hair Line Cresting Brush

1401 — 1/8" Cresting Brush

(3.18 cm)

1402 - 1/4" Cresting Brush

(6.35 cm)

1403 - 1/2" Cresting Brush (12.7 cm)

801095 — Dip Tube

801098 - Arrow Hanger

801100 - Dip'n Plug Ring

FLETCHING JIGS

Blazer® Jigs and The Big Jig

1319 — Clamp Release Tape, 3 pieces

13192 - Clamp Release Tape Bulk Pack, 21 Pieces

8250 - Blazer Straight Clamp

8251 — Blazer 3° Right Helical Clamp

8361 — Big Jig 3° Right Helical Clamp

8362 — Big Jig 1° Right Offset Clamp

601004 - Crossbow Receiver / Adapter

601009 - 4 Fletch Disk Adapter

Multi-Fletcher®

601056 - Multi-Fletcher Clamp

601057 - Insert, 3° Right Helical

601058 - Insert, 1° Right offset

601059 - Insert, Straight

601060 - Insert, 1° Left Offset

601061 - Insert, 3° Left Helical

601062 - Insert, Feather 2° Right Offset

601063 - Insert, Feather 2° Left Offset

Pro Class Jig

1351 - Straight Clamp

1352 - Right Clamp

1353 - Left Clamp

601020 - 1" (25cm) Vane Fletching Clamp - Griffin Vane

601004 - Crossbow Receiver / Adapter

Tower® Jigs

601011 - Center Post for .246 (6.25 cm) ID (Standard size)

601012 - Center Post for Pin Adapter

601013 - Center Post for .167" (5.50 cm) ID (F Nock size)

601014 - Center Post for .204" (5.18 cm)ID (A Nock size)

601015 — Center Post for Crossbow Bolts

601016 — Center Post for Swedged-end Arrows

601030 - Center Post for .231" (5.87 cm) ID (H.E. Nock size)

1200 - Arms, 1° Right Offset (red), set of 3

1201 - Arms, Straight (gray), set of 3

1202 - Arms, 3° Helical (black), set of 3

601007 — Arms, Impulse Straight (yellow), set of 3

601024 - Arms, Mylar Straight (gray w/ red clip), set of 3

601037 - Arms, 1° Left Offset (orange), set of 3

601038 - Arms, 3° Left Helical (purple), set of 3

601008L - Arms, Feather Left Wing (green), set of 3

601008R - Arms, Feather Right Wing (blue), set of 3

80211 - Tower Spacers, set of 3

601017 — Pressure Ring, Small (red)

601018 - Pressure Ring, Large (lime)

601036 - Pressure Ring, X-Large (orange)

1319 - Clamp Release Tape, 3 pieces

13192 — Clamp Release Tape, Bulk Pack (21 Pieces)

Cauldron Jig

601026 — Adjustable Compression Ring

QUIVERS

Bruin Quiver

201031 — Retainer Set 201032 - Tree Hanging Loop

1073 - Lever Lock

Pocket Quiver

201036BK - Body 201037BK - Clip

201038 - Retainer Cap

Lynx® Quiver

1045 - Retainer Set for small 166" (4.22 cm) and .204" (5.18 cm)

arrows 10382 - Retainer Set for standard-size arrows

801026 - The Strip-Pro Blades, 3 pk

15240 - The Stripper Blades, 3 pk

SHOOTER STOOL

SERVER

801024BW — Mini-Server Replacement Spool with thread, 2 pk

STRIPPER TOOLS

701057 — Arrow tubes with clips